18.5[.73]



## **FEATURES**

- > Tungsten contacts improve hot load switching \*\*
- > Coil choices of 5, 12 or 24Vdc accommodate virtually any drive circuit
- All PC pin or PC pin & flying lead connections provide mounting and connection versatility
- > Vacuum dielectric provides low and stable contact resistance

#### **PRODUCT SPECIFICATIONS**

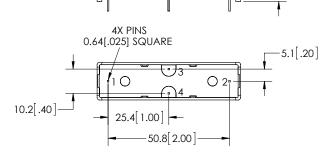
Contact & Relay Ratings	Units	GR5LTB
Contact Form		В
Contact Arrangement		SPST-NC
Contact Material		Tungsten
Dielectric		Vacuum
Voltage, Operating Max	kV Peak	10
Current, Continuous Carry Max - not switching	Amps	5*
Resistance, Contact Max	ohms	0.250
Capacitance		
Across Open Contacts	pF	1
Closed Contacts to Ground	pF	8
Operate Time*	ms	2
Release Time*	ms	2
Life, Mechanical	cycles	one billion
Weight, Nominal	g (oz)	28 (1)
Vibration, Operating, Sine ((10-500 Hz Peak)	G's	20
Shock, Operating, 1/2 Sine11ms (Peak)	G's	100
Temperature Ambient Operating		
Operating	°C	-20 to +70
Storage	°C	-35 to +110

## **COIL RATINGS**

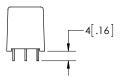
Nominal, Volts dc	5	12	24
Pick-up, Volts dc, Max.	4	10	21
Drop-Out, Volts dc	.5	2	4
Coil Resistance (Ohms ±10%)	38	240	925

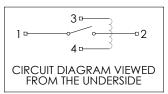
- Operation and release times are with external diode suppression, @ 25°C
- \*\* See table below or consult factory for load switching applications.





60 [ 2.36 ]





#### **PART NUMBER SYSTEM**

GR5LTB	3	3	5
Coil Voltage	1 = 5 Vdc 2 = 12 Vdc 3 = 24 Vdc		
High Voltage Connections		3 = PCB Pins 4 = Flying Leads	
Mounting			<b>5</b> = PC Board

# \*\*LOAD SWITCHING

Voltage (VAC)	Current (A)	Life (Cycles)
110	0.5	1,000,000
120	1.0	200,000
1000	0.200	100,000
5000	0.083	1,000